

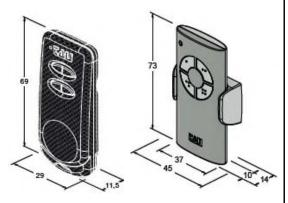
## 250 Series

## Two and Four Button Radio Remotes



The '250 Series' Two and Four Button Radio Remotes are a compact design for use with Automatic Gates, Garage Doors, Car Turntables and other products requiring a remote radio control

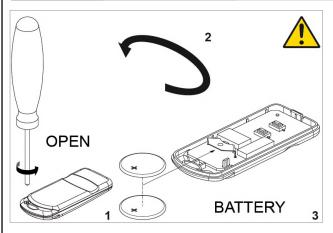
Performance Required	250K-SLIM	250T-4	250K-SLIMRP	250T-4RP					
Range	Approximately up to 200 metres in the open (the effective range depends on terrain, Antenna quality and possible radio interference)								
Frequency	433.92MHz (± 100kHz)								
Radio Coding	Dip-sw 1,024 co		Rolling Code						
Battery	2 x CR2016								
Estimated Battery Life	Approx. 2 years, with 10 operations per day								
Protection Degree	IP44								
Operating Temp	-20° – +55°c								
LED Colour	Red	l	Green						
Ordering Code	250K-SLIM	250T-4	250K-SLIMRP	250T-4RP					

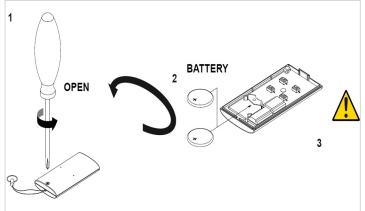


250K-SLIMRP

250T-4 250T-4RP

**Dimensions** 

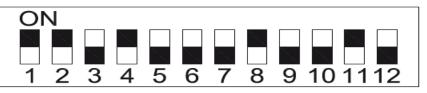




250K-SLIM & 250K-SLIMRP

250T-4 & 250T-4RP

ATTENTION: Ensure the Batteries are replaced with the correct ones, (2 x CR2016) as failure to do so may cause an explosion.



**DIP SW 1-10** Programmable Code **DIP SW 11** Not Available

**DIP SW 12** (ON) Higher Range **DIP SW 12** (OFF) Longer Battery Life



## 250 Series

## One, Two and Four Channel 433.92 MHz Radio Receivers





The '250 Series' One, Two and Four Channel Radio Receivers are a compact design for use with Automatic Gates, Garage Doors, Vehicle Turntables and other products requiring a remote radio control

PRODUCT	FEATURES	NUMBER OF CHANNELS	MEMORY/CODES ROLLING CODES	INPUT VOLTAGE	POTENTIAL FREE CONTACT OUTPUT	MAX. OUTPUT RATING 0.5Amp 30V DC	FIXED PULSE MODE (Approx. 1-2 seconds)	SUSTAINED PULSE/DELAY MODE	BI-STABLE (Step-by-step) MODE
	250RXSM1B	1	14*	12-24V ac/dc	YES	3A	YES	YES**	YES***
	250RXSM2B	2	14*	12-24V ac/dc	YES	3A	YES	YES**	YES***
	250RXDC4	4	62*	12-24V ac/dc	YES	3A	YES	YES**	YES***
	250RXDC4T	4	62*	230V ac	YES	ЗА	YES	YES**	YES***
	250ANTD1		d Anter tre lead	nna with b	racket fo	r 433.92N	1Hz Radio	Receiver	rs with a

\*Code Limitations: The 14 Memory Slots are across the 2 Channels of the Dual Channel Receivers.

The 62 Memory Slots are across the 4 Channels

<sup>\*\*</sup> Timed Mode: The Output relay contact closes for approx. 3 minutes (cannot be varied)

<sup>\*\*\*</sup> **Bi-stable or Step-by-step mode:** At each impulse given by the Radio Remote, the output relay contact changes its logic state: closed-open, open-closed.....